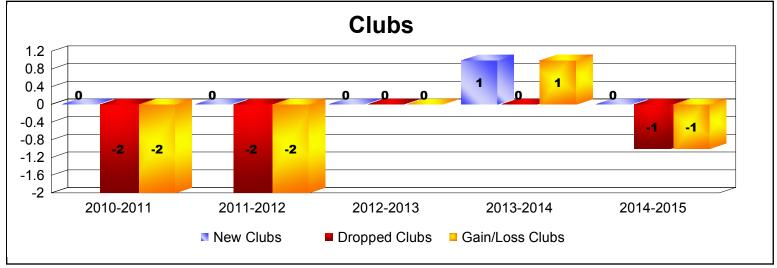
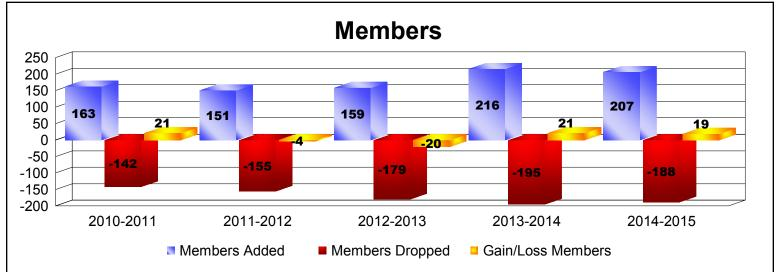
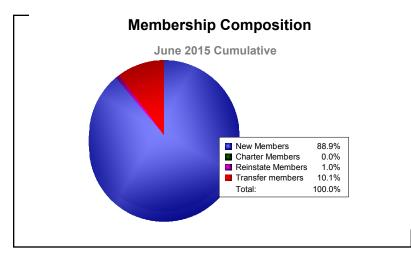
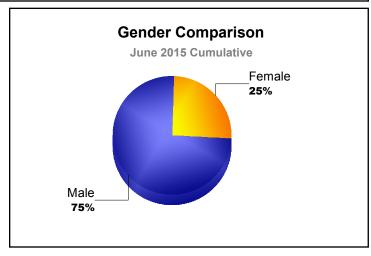
District 201C2 As of June 2015 Cumulative

Year	New Clubs	Dropped Clubs	Gain/ Loss Clubs	New Members	Charter Members	Reinstate Members	Transfer Members	Total Member Added	Total Members Dropped	Gain/ Loss Members
2010-2011	0	-2	-2	137	0	5	21	163	-142	21
2011-2012	0	-2	-2	132	0	8	11	151	-155	-4
2012-2013	0	0	0	134	1	3	21	159	-179	-20
2013-2014	1	0	1	173	24	4	15	216	-195	21
2014-2015	0	-1	-1	184	0	2	21	207	-188	19
Average	0	-1	-1	152	5	4	18	179	-172	7









MBR0065 Page 1 of 1 7/23/2015 9:09:18AM